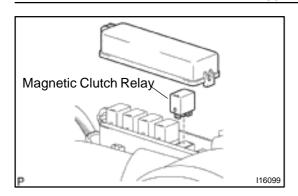
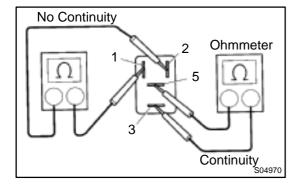
AC2O6-01



INSPECTION

- . REMOVE BATTERY
- 2. REMOVE MAGNETIC CLUTCH RELAY (Marking: A/C COMP) FROM ENGINE ROOM R/B



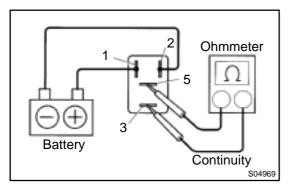
3. INSPECT MAGNETIC CLUTCH RELAY

- (a) Inspect the relay continuity.
 - (1) Using an ohmmeter, check that there is continuity between terminals 1 and 2.

If there is no continuity, replace the relay.

(2) Check that there is no continuity between terminals 3 and 5.

If there is continuity, replace the relay.



- (b) Inspect the relay operation.
 - (1) Apply battery positive voltage across terminals 1 and 2.
 - (2) Using an ohmmeter, check that there is continuity between terminals 3 and 5.

If there is no continuity, replace the relay.

- 4. REINSTALL MAGNETIC CLUTCH RELAY
- 5. REINSTALL BATTERY

2000 MR2 (RM760U)

Author: Date: 1360